
FISEVIER

Contents lists available at ScienceDirect

Journal of Hazardous Materials

journal homepage: www.elsevier.com/locate/jhazmat



Long-term field and laboratory leaching tests of cemented radioactive wastes

Michael I. Ojovan^{a,*}, Galina A. Varlackova^b, Zoya I. Golubeva^b, Olga N. Burlaka^b

^a Immobilisation Science Laboratory, Department of Materials Science and Engineering, University of Sheffield, Sir Robert Hadfield Building, Mappin Street, Sheffield S1 3JD, UK ^b Scientific and Industrial Association 'Radon', 7-th Rostovsky Lane 2/14, Moscow, Russia

ARTICLE INFO

Article history:
Received 15 November 2010
Received in revised form
24 December 2010
Accepted 5 January 2011
Available online 12 January 2011

Keywords:
Waste immobilisation
Cement
Leaching
Field tests
Laboratory tests
Long-term performance

ABSTRACT

Experiments with real and simulated radioactive cementitious wasteforms were set up to compare the leaching behaviour of cementitious wasteforms containing nuclear power plant operational waste in field and laboratory test conditions. Experiments revealed that the average annual ¹³⁷Cs leach rate in deionised water was about thirty-five times greater compared with the measured average value for the 1st year of the field test. Cumulative leached fraction of ¹³⁷Cs for 1st year (3.74%) was close to values reported in literature for similar laboratory experiments in deionised water, however more than two orders of magnitude higher than the 1st year leached fraction of ¹³⁷Cs in the repository test (0.01%). Therefore, to compare field and laboratory test results, a scaling factor is required in order to account for surface to volume factor difference, multiplied by a temperature factor and a leach rate decrease coefficient related to the ground water composition.

© 2011 Elsevier B.V. All rights reserved.

1. Introduction

Cementation of radioactive waste has been practised for many years to immobilise low and intermediate level wastes [1-4]. Cemented radioactive wastes are characterized by good compressive strength, thermal, chemical and physical stability. Moreover the alkaline chemistry of hydraulic cements ensures low solubility for most radioactive waste radionuclides. The prominent advantages of cement immobilisation are due to the inexpensiveness and readily availability of hydraulic cements, simple and low cost processing at ambient temperature. Cement matrix acts as diffusion barrier and provides sorption and reaction sites. Cementation is suitable for sludge, liquors, emulsified organic liquids and dry solids. Most of cementation technologies utilise hydraulic cements among which Ordinary Portland Cement (OPC) is of most use. Phases formed during cement hydration influence its structure and properties. The most important is tobermorite gel or CSH phase, which is the main cementing component of concrete. Setting and hardening behaviour, strength and dimensional stability depend primarily on the tobermorite gel. Development of the microstructure of hydrated cement occurs after the concrete has set and continues for months (and even years) after placement. OPC is typically 95-98% hydrated after 12 months and comprises an aqueous phase, which is largely confined to filling pores less than 1 μ m in radius (pore water) and a heterogeneous paste matrix. Typically the phase composition of hydrated cement paste is represented by the following crystalline phases: Ettringite: $3\text{CaO·Al}_2\text{O}_3 \cdot 3\text{CaSO}_4 \cdot 32\text{H}_2\text{O}$ (AFt); monosulphate $\text{Ca}_4\text{Al}_2(\text{OH})_{12} \cdot \text{SO}_4 \cdot 6\text{H}_2\text{O}$ (AFm); hydrogarnet $\text{Ca}_3\text{Al}_2(\text{OH})_{12} - \text{Ca}_3\text{Al}_2\text{Si}(\text{OH})_8 \cdot (\text{C}_3\text{AH}_6 - \text{C}_3\text{ASH}_4)$; portlandite $\text{Ca}(\text{OH})_2 \cdot (\text{CH})$; and amorphous calcium silicate hydro-gel with typical Ca/Si molar ratio 1.7 ± 0.1 (CSH) [4]. Physical adsorption is a significant factor for immobilization of radionuclides by cements. In hydraulic cements basically calcium silicate hydrate gel (CSH) provides adsorption as it has a high surface area and large micropore volume [1,4–8]. Note however that although cementation technology is typically simple the actual development of an appropriate formulation might require extended research dependent on the chemical complexity of the waste streams (see e.g. [9]).

Most of cemented radioactive wastes as low and intermediate level radioactive wastes are stored and disposed of in near-surface repositories. Performance of cementitious materials including cementitious wasteforms in these conditions is of paramount importance [10]. The particular role of the wasteform to long term safety is repository design and site dependant with typical near surface repository designs which rely on multi-barriers system [10]. Each component of an engineered barrier system (EBS) such as concrete vaults, concrete monoliths containing the waste packages immobilised by a cementitious grout will contribute to the long term safety [10–12]. The role of the cementitious wasteform can be therefore very important in ensuring the overall safety of a disposal. The experience of cement utilisation demonstrates

^{*} Corresponding author.

E-mail address: m.ojovan@sheffield.ac.uk (M.I. Ojovan).

Table 1 Chemical composition (in g/L) of radioactive waste.

$NaNO_3$	KNO_3	Na_2CO_3	NaCl	Na_2SO_4	$Ca_3(PO_4)_2$	$MgCO_3$	$Fe(OH)_3$
281.1	7.4	13.1	8.2	7.7	1.9	1.0	5.5

its prominent long-term durability, e.g. modern Portland cements have been in use for \sim 150 years and Ca(OH)₂-based compositions have been successfully used in civil engineering for more than 2000 years [5]. Data obtained via both laboratory and field experiments with real cementitious wasteforms are most relevant to improve our confidence in understanding their long term behaviour [2,13].

For long term storage and disposal waste immobilisation should be an irreversible process, which avoids release of contaminants from the matrix during storage and disposal. A key property of any wasteform is its leaching resistance, which determines how well the radionuclides of concern are retained within the wasteform in a wet environment. Estimating the rate of leaching from a matrix during disposal is a key consideration in assessing an immobilisation method. Low matrix solubility means reduced likelihood of radionuclide release. The leaching behaviour of cemented radioactive waste is important to ultimately ensure the overall safety of a storage/disposal system. Dedicated experiments are carried out to identify leaching behaviour of cementitious wasteforms and to demonstrate their acceptance for storage and disposal [10,14–20]. Both laboratory tests [14–17] and long-term tests using conditions similar to those expected in a disposal environment are currently used [10,18-21]. For the assessment of long term performance and safety of a near-surface disposal system, knowledge of the long term behaviour of actual radioactive wasteforms is needed. Early tests of cementitious wasteforms were started as earlier as sixties [19,20]. Test conditions represented the most likely (water infiltration) and possible (waste repository opening and direct exposure of wasteform to environment) long-term evolution scenarios for a near-surface disposal. Later, in 1987 new field tests of cementitious wasteforms immobilising operational waste from nuclear power plants (NPP) were set up [18]. These tests comprised three cylindrical cement blocks (24 cm × 24 cm height) which were manufactured at Moscow Scientific and Industrial Association (SIA) "Radon" using Ordinary Portland Cement (OPC) and operational waste from the Kursk NPP operating a channel RBMK type reactor. The aim of this work was to compare the results of laboratory tests with those from field tests of same type cementitious wasteforms.



Fig. 1. Cementitious wasteforms after 12 years dwell in a near-surface testing repository.

Leaching data are requested for assessing the long term safety of surface disposal in the present case. Note however that over a very long term, crack development and evolution might significantly affect the retention capacity and the leaching rate of cementitious wasteforms [22,23]. Leaching behaviour of the wasteform provides data for performance assessment of a repository. Note however that leach rates might significantly evolve especially due to degradation processes and in case of environmental conditions change [24,25].

2. Experimental

2.1. Radioactive waste characteristics

Operational radioactive waste of a channel type nuclear reactor (RBMK of Kursk NPP) was used to prepare cementitious wasteforms. Typical operational radioactive waste is in the form of evaporator concentrate with salt content $\sim\!340\,\text{g/L}.$ Table 1 gives its chemical composition.

Sodium nitrate at 86 wt.% on a dry basis content is the main non-radioactive component of this waste. Caesium isotopes accounted for 97–98% of the total waste radioactivity. Table 2 gives the radionuclide composition of waste immobilised in a cementitious wasteform.

2.2. Field test samples

Cementitious wasteform samples were prepared in form of cylinders using the technological procedures and equipment used on cementation of radioactive waste [10]. The parameters of wasteforms prepared are given in Table 3. Portland cement type Russian designation M-500 was used. Aqueous waste to cement ratio was 0.6 and water to cement ratio, w/c = 0.43 (on wt.% basis). Calculated waste loading of the final product was 37.5 wt.%.

The cementitious wasteforms in form of three cylindrical samples ($\varnothing = h = 24 \, \mathrm{cm}$) were placed for long-term testing in a shallow-ground repository. Stainless steel trays holding cementitious wasteforms were placed at a depth of 1.7 m which is below the soils freezing depth (0.7 m). Pure coarse sand was used to backfill the cemented blocks in the tray to facilitate infiltration of water to the blocks and to isolate them from direct contact with the host rock. The space outside the containers was filled with host loamy soil from the land surface. The stainless steel tray was supplied with a water trap and a tube for water extraction by pumping.

2.3. Field test conditions

Climatic conditions of the experimental burial site are given in Table 4. Testing conditions are summarized in Table 5. Compositions of both host rock and backfill are given in Table 6. Data on ground water composition from the burial site, averaged for 4 control boreholes, are given in Table 7. The test conditions may be considered as water-saturated. Note that although in many instances unsaturated conditions are expected to prevail in real repository systems saturated conditions are often specific for a long period of time.

The average pH of the burial site ground water was 7.6-7.7 and the mineralization (dry residue after water evaporation) was $600\,\text{mg/L}$. Meteorological observations on the site showed an average temperature $6.5\,^{\circ}\text{C}$ and $557\,\text{mm}$ of precipitation per year. The dominant wind direction was SE-S-SW. The atmospheric precipitate composition is given in Table 8.

2.4. Test procedures for radioactive components

Field testing procedure used was typical for long-term field tests carried out to analyse the performance of wasteforms

Table 2Radionuclide composition (in MBq/L) of radioactive waste.

¹³⁷ Cs	¹³⁴ Cs	⁶⁰ Co	²³⁹ Pu	⁹⁰ Sr	$\Sigma eta^{ m a}(^{137}{ m Cs})^{ m b}$	$\Sigma \beta$ (90Sr+90Y)b	$\Sigma \alpha (^{239} Pu)^b$
4.1	0.85	0.053	5.0×10^{-3}	1.5×10^{-4}	6.7	4.0	3.0×10^{-3}

^a Σ stands for the sum of.

Table 3Characterization of wasteform samples used for long-term field tests.

Sample	Weight (kg)	Contact surface (cm ²⁾	Waste loading (wt.%)	Density (g/cm ³⁾	$\beta_{\rm tot}(^{90}{\rm Sr} + ^{90}{\rm Y}) ({\rm MBq/kg})$	$\alpha_{\rm tot}(^{239}{\rm Pu})({\rm Bq/kg})$
K-28	44.0 ^a	5430	37.5	1.5	2.10	n.m.

^a Total weight of three cylindrical samples ($\emptyset = h = 24 \text{ cm}$).

Table 4 Climatic characteristics of testing site.

Parameter	Season							
	Winter	Spring	Summer	Autumn				
Average temperature (°C) Average precipitation (mm)	-5.77 134	8.14 90	18.52 175	5.16 158				

Table 5Burial site host rock parameters.

Annual average soil temperature (°C)	+4.5
Depth of seasonal freezing (m)	0.7
Content of clay particles (wt.%)	Up to 30
Specific weight of soil (g/cm ³)	2.5-2.7
Volume density (g/cm ³)	1.9-2.4
Moisture (wt.%)	20-30
Ionic-exchange complex	Ca ²⁺ , Na ⁺ , Mg ²⁺ , K ⁺
Ion-exchange capacity, mg-eq./100 g soil	25-39
Distribution coefficient for ¹³⁷ Cs (mL/g)	2000
Distribution coefficient for 90 Sr, (mL/g)	300
Coefficient of filtration of coat loam layer (cm/day)	0.3-0.8

Table 6Burial site host rock compositions (wt.%).

Mineral	Quartz	Microcline	Albite	Illite	Smectite	Calcite	Dolomite
Soil	76.9	10.8	4.9	2.7		1.2	0.8
Sand	83.3	4.6	7.6	1.5		1.8	2.1

Table 7 Characteristics of burial site groundwater (mg/L).

Salt content	Fe ³⁺	Ca ²⁺	Mg ²⁺	Na ⁺	K ⁺	Cl-	NO ₃ -	HCO ₃ -	CO ₃ ⁻²	SO_4^{-2}
292.47	1.16	48.74	20.91	13.1	11.2	613.1	72.30	258.03	12.57	4.73

[13,18,26–28]. The water which contacted cementitious wasteforms was periodically collected and analysed. The amount of radionuclides leached from the cementitious wasteforms was quantified by measuring the volume and radioactivity of the collected water. Water sampling was performed periodically, usually twice a month (except in winter). The volume of water v_j (L) was recorded at each sampling time. Water aliquots were retained for analysis. Standard radiometrical technique was applied including measurement of the specific radioactivity of water samples a_j (Bq/L). Overall measurement errors were not higher than 10%.

Table 8 Composition of atmospheric precipitates (mg/L).

pH Salt content	Na+	K+	Ca ²⁺	Mg ²⁺	Fe	Cl-	NO3-	HCO ₃ -	SO_4-	SiO ₂	В
6.8931.56	0.32	1.2	54.67	2.28	0.4	1.25	2.17	29.77	3.71	0.48	1.4

The volume of groundwater V(t), collected over time t, was calculated as a sum of the volume of the individual batches (v_j) collected. The total amount of groundwater collected that had been in contact with K-28 cementitious wasteform during the 12 years of testing was $V(12\ y)=1747\ L$. The amount of radionuclides $(\beta_{\rm tot})$ leached from the K-28 cementitious wasteform A(t) (Bq) was calculated using:

$$A(t) = \sum_{j} a_{j} v_{j} \tag{1}$$

Data on the volume and specific radioactivities of the ground-water batches that had been in contact with the cementitious wasteform are shown in Table 9.

The normalised mass loss of radionuclides, NM (g/cm²), was obtained from:

$$NM = \frac{A(t)}{qS} \tag{2}$$

where $S = 5430 \, \mathrm{cm}^2$ is the cementitious wasteform-water contact surface area and $q = 2.10 \, \mathrm{kBq/g}$ is the specific radioactivity of K-28 cementitious wasteform. The average normalised leaching rate, NR (g/cm² day), was calculated using

$$NR = \frac{NM}{t}$$
 (3)

where t is the test duration in days. The dimensionless leached fraction of radionuclides, ϕ , from K-28 cementitious wasteform was calculated using:

$$\phi = \frac{A(t)}{A(0)} \tag{4}$$

where A(0) = 92.4 MBq was the initial level of radioactivity in K-28 cementitious wasteform.

Calculated leach parameters are given in Table 10.

The repository was opened in July 1999, after a dwell of 12 years, to examine the physical condition of the waste forms, to obtain information on their alteration, and to evaluate the nature, extent and distribution of radionuclide contamination within the environment closest to the waste form (Fig. 1).

The twelve year field test has demonstrated the ability of the OPC matrix to provide a high degree of containment for short-lived radionuclides (137,134Cs) under shallow-ground repository conditions. Corrected for decay radioactivity of the samples taken from

Table 9Radioactive contamination of groundwater contacted with the K-28 cementitious wasteform.

Average annual specific radioactivity of ground water (Bq/L) (for the nth year of exposure)									
1	2	6	10	11	12				
65.8	43.1	26.7	25.3	24.8	24.9				

^b Radionuclides given in brackets show the source radionuclides used for calibration.

Table 10Leaching properties of the cementitious wasteform K-28 in field conditions.

NR (g/cm 2 day) (for the nth year of exposition) ϕ										
0 1 4.8 × 10 ⁻⁶	0.2 3.1×10^{-6}	0 6 1.9×10^{-6}	0 10 1.8×10^{-6}	0 11 1.8×10^{-6}	0 12 1.7×10^{-6}	1st year 10 ⁻⁴	Total 4×10^{-4}			

cement block after 12-year field test was the same as the initial radioactivity of the compound within the measurement error [18,26].

2.5. Laboratory tests

Control laboratory tests with laboratory prepared cementitious wasteform samples containing simulated operational radioactive waste rich in NaNO₃ were set up. These aimed to compare the leaching parameters with the field leach test data of pilot-scale cemented waste forms and to validate the leach test methods. Laboratory samples were identical in composition, specific radioactivity, salt content, geometry (with smaller sizes) and preparation technique to the cement blocks in the shallow-ground repository for field tests. Experiments were carried out on cylindrical $(2.8 \,\mathrm{mm} \times 2.8 \,\mathrm{mm}, \,\,\mathrm{D} \times \mathrm{H})$ cement samples prepared from OPC cement type M-500 (Russian specification) and sodium nitrate solution, 340 g/L. As in the field experiment initiated in 1987, in laboratory tests salt solution to cement ratio was 0.6 and water to cement ratio, w/c = 0.43 (on wt.% basis). Calculated salt loading of the final product was 10.6 wt.%. For the preparation of radioactive cement samples, the $NaNO_3$ solution was doped with $^{137}CsNO_3$ solution to the radioactivity level of 2.1 MBq/kg, corresponding to the initial radioactivity of cemented waste material placed for testing in 1987. The main radioactive component of the cemented waste in the field test was ¹³⁷Cs (accounting for 92% of total radioactivity). Mortar mixtures were pored into steel molds and after a one-day hardening they were cured in a humid atmosphere for a month.

2.6. Standard leaching tests

Leaching measurements were performed according to the national standard test method for determining chemical durability of solidified radioactive waste [29] which is a Russian national analogue of ISO testing standard [30]. In the first (standard) leach experiment two sets of three radioactive and four non-radioactive cement samples were investigated. Standard leach tests at room temperature (24 °C) in deionised water have been ongoing for one year. Sample surfaces were completely opened to contact with water. Samples were suspended in glass beakers (non radioactive samples) and in plastic beakers (radioactive samples) and immersed in 140 and 300 mL of deionised water, respectively. According to the national standard leach test procedure [29], leachate sampling was performed after 1, 3, 7, 10, 14, 21, 28 days, then once per month. Deionised water was renewed at each sampling. Concentrations of ionic species (137Cs+, Na+, NO₃- and Ca²⁺), total salts content and pH were monitored in the leachate solutions.

2.7. Non-standard leaching tests

The second leach experiment has been undertaken in ground-water from the repository site. Additional leach tests experiments were carried out to analyse the behaviour of cementitious wasteform in groundwater of an expected disposal site [31]. Fresh groundwater was used to renew leachate at each sampling. The composition of groundwater from the repository site used in leaching experiments is shown in Table 11.

In addition to that, three complex leaching media have also been used to assess the impact of Ca(OH)₂, NaHCO₃ and sodium silicates on the OPC-based wasteform leaching behaviour. The leachate solutions used in addition to deionised water for the second set of experiments with radioactive cementitious wasteform samples are characterized in Table 12.

These tests were set at room temperature in sealed polyethylene containers. Leach solution volume in each case was 300 mL. Concentrations of ion species (137 Cs⁺, Na⁺, NO₃⁻ and Ca²⁺), total salts content and pH were monitored in the leachate solutions. Concentrations of radioactivity (β_{tot}) and Na⁺, NO₃⁻, Ca²⁺, total salts content and pH were also measured in every fresh sample of groundwater. Same procedures were used as for the tests with deionised water (see above).

2.8. Leach rates for ionic species

The normalised leaching rate of a non-radioactive specie (i), NR $_i$ (g/cm^2 day), was calculated using the expression:

$$NR_i = \frac{c_i V}{f_i S t} \tag{5}$$

where c_i (g/L) is the concentration of specie i in the leaching solution, V (L) is the leaching solution volume, S (cm²) is the surface area of the wasteform in contact with the leaching solution, t is the test duration in days, and f_i is the mass fraction of specie i in the wasteform:

$$f_i = \frac{M_i}{M_0} \tag{6}$$

 $M_i(g)$ is the mass of specie i in the cementitious wasteform and $M_0(g)$ is the total mass of the wasteform.

The dimensionless leached fraction of ionic species, ϕ_i from cementitious wasteform was calculated using expression:

$$\phi_i = \frac{c_i V}{M_i} \tag{7}$$

2.9. 60Co irradiation tests

An additional factor which could affect leach rates from large-scale cement blocks is self-irradiation of samples due to natural decay of waste radionuclides [10,32]. The effects of irradiation were studied using non-radioactive cementitious wasteform samples after a hardening period of 1 year. Irradiation facility RHM-Gamma-20 was used with 60 Co sources. Cumulative dose used was 10^{6} Gy for all samples irradiated which is expected to be not higher than the waste lifetime absorbed radiation dose. Dose rate applied was not inducing a significant temperature rise in the sample and the radiolysis hydrogen production rate was enough low and did not cause any damage of samples able to result in experimental artefacts.

Table 11 Chemical composition of groundwater used in leaching experiments (mg/L).

pН	Salt content	Ca ²⁺	Mg ²⁺	Na ⁺	K ⁺	Cl-	NO ₃ -	HCO ₃ -	SO_4^{-2}
7.54	267.01	49.46	21.22	12.72	1.36	10.31	2.44	259.76	9.15

Table 12Chemical composition of leaching media used in addition to deionised water.

Leach medium	Ca(OH) ₂ + deionised water	NaHCO ₃ + deionised water	Water glass + deionised water	Ground water, average salt content	
Concentration	1 g CaO/L	$1.8\times 10^{-2}\;M/L^a$	5 g/L	267 mg/L	

^a For e.g. 1.5 g/L.

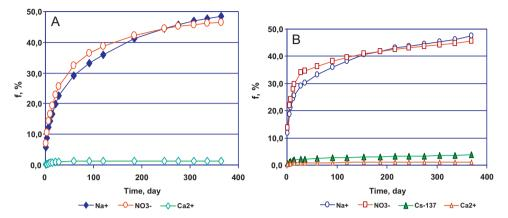


Fig. 2. Time-dependent variations in cumulative leached fractions of ion species f(%) for the laboratory leach tests of non-radioactive (A) and radioactive (B) cementitious wasteform samples containing simulated NaNO₃-rich waste.

3. Testing results

The results of standard leaching tests in deionised water for radioactive and non-radioactive samples are summarized in Figs. 2 and 3. Fig. 2 shows the average of four-plicate and triplicate test results for cumulative leached fractions of radionuclides and of ion species as functions of time.

Fig. 3 illustrates the corresponding time dependencies of the average leach rates for the cationic species ¹³⁷Cs⁺, Na⁺ and Ca²⁺ in radioactive samples.

Leaching data for the 1st year of both field and laboratory tests are given in Table 13.

To estimate leach solution-related constituent of the 137 Cs leach rate decrease for the field test, the corresponding non-standard laboratory leaching experiment have been undertaken in groundwater from the repository site and additional leach media. The results of non-standard leaching tests (average of duplicate tests) for 137 Cs are shown in Fig. 4.

The average of duplicate test results for non-radioactive samples irradiated (L) and non-irradiated (M) are shown in Fig. 5.

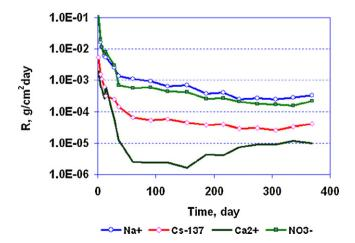


Fig. 3. Average normalised leach rates (in this figure R = NR) of $^{137}Cs^+$, Na^+ , Ca^{2+} and NO_3^- from cementitious wasteform samples containing simulated operational radioactive waste rich in NaNO₃ as a function of time.

4. Discussion

Leaching curves of Na⁺ demonstrate good correlation with the corresponding curves for NO₃⁻ (Fig. 2). The results indicate that sodium nitrate dissolution proceeds at a high rate during first months of the leach test. As a result, nearly half of the salt loading dissolved during the 1-year experiment. Leach rates of $^{137}\text{Cs}^+$, Na⁺ and NO₃⁻ reached very close almost 'saturation' levels $(3.2\times10^{-5},3.9\times10^{-4}\text{ and }2.6\times10^{-4}\text{ g/cm}^2\text{ day, respectively})$ after seven months of the leach test (Fig. 3).

Sodium nitrate dissolution has led to an increase in porosity of the cement matrix and to decrease in its mechanical strength. After completion of the experiment, the average porosity of both non-radioactive and radioactive samples reached 50.2% and 53.1%, respectively. The corresponding intact samples had the porosity

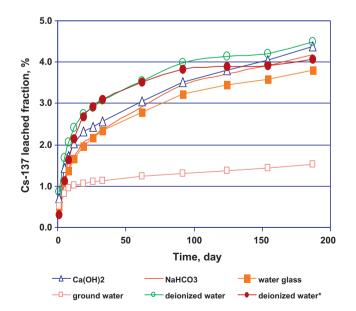


Fig. 4. Time-dependent variations in 137 Cs cumulative leached fractions f (%) = ϕ 100% for the laboratory leach tests of cementitious wasteform samples containing simulated NaNO₃-rich radioactive waste performed in various leach solution media.

Table 13Average annual normalised leach rates (NR) of radioactive and ionic species from field and standard laboratory (radioactive samples) tests.

Specie Parameter	¹³⁷ Cs ⁺ NR (g/cm ² day)	φ	Na ⁺ NR (g/cm ² day)	φ	NO ₃ ⁻ NR (g/cm ² day)	φ
Field test Laboratory test	$4.8 \times 10^{-6} \\ 1.7 \times 10^{-4}$	10 ⁻⁴ 0.037	$7.3 \times 10^{-3} \\ 2.6 \times 10^{-3}$	3.9 × 10 ⁻² 0.474	$\begin{array}{c} 1.1\times 10^{-3} \\ 2.8\times 10^{-3} \end{array}$	$3.4 \times 10^{-2} \\ 0.456$

41.4% and 45.2%. The porosity P (%) was found using the expression $P = (1 - \rho_a | \rho_t) 100$ %, where the real density of wasteform ρ_t (g/cm^3) was measured using the water-displacement method with a picnometer and the average density ρ_a (g/cm^3) using the hydrostatic weighing [19,20]. Note that the average compression strength of samples both before and after the leaching tests was above the acceptable level which in Russian Federation is 5 MPa [33].

 137 Cs cumulative leached fraction (3.74% for 1 year) was about 1.9 times higher than a value reported in literature (\sim 2%) for a similar experiment with cylindrical samples, H = D = 4.5 cm, in 300 mL of deionised water [34]. However, in the latter case in samples preparation 137 CsCl-doped distilled water was used without additional salt loading. Besides, a water-to-cement ratio of 0.36 provided high cement density, 2.145 g/cm³, and a lower porosity of 22% compared our samples.

¹³⁷Cs leach rate in the laboratory experiment was about thirtyfive times greater than the measured value for the 1st year of the repository test (Table 13). That can mainly be accounted for by much lower average annual temperature in the repository (the temperature interval 4 to 14 °C compared with room temperature of 24 °C) and effect of leach solution chemistry. It is however very difficult to assess numerically this impact as the activation energies are unknown. ¹³⁷Cs cumulative leached fraction (3.74% for 1 year) was more than two orders of magnitude higher than the 1st-year leached fraction in the repository site test (0.01%). In the latter case sample volume was 630 times greater and sample surface to volume ratio, S/V, was 8.6 times smaller. According to [35], the sample surface to the volume activity coefficient S/V = 8.6 (scaling factor) should be considered to allow comparison of the ¹³⁷Cs leaching results of the two waste forms. To compare the field test results with the laboratory leach test, the scaling factor S/V = 8.6 multiplied by the temperature and leach solution-related factors of the leach rate decrease should be taken into consideration [10].

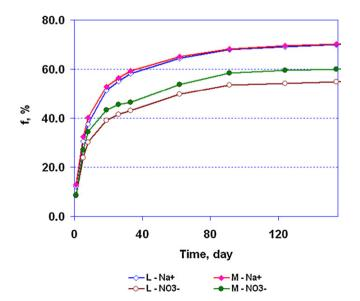


Fig. 5. Cumulative leached fractions of Na $^+$ and NO $_3^-$ measured in the laboratory leach test of non-radioactive cementitious wasteform samples subjected (L) and not subjected (M) to 60 Co gamma irradiation. The cumulative dose was 10^6 Gy.

Non-standard leaching tests (Fig. 4) have shown that the groundwater from the repository site is the least active medium of the five in regard to 137 Cs leaching. The next in leaching activity is the water glass medium. Hydrocarbonate and calcium hydroxide solutions have proved to be much less effective in suppressing 137 Cs leaching. As expected, deionised water has the most pronounced effect on 137 Cs leach rate. It is known that deionised water may enhance the cement matrix dissolution rate as compared with the groundwater of moderate hardness [1,4–8]. The estimated value of the leach solution-related factor affecting the leach rate decrease in the repository test is \sim 4.

As for the affect of irradiation no sufficient differences can be seen in the leaching behaviour (Fig. 5). Although for 154 days of leaching test the cumulative leached fractions of Na⁺ and NO₃⁻ were several percent less in the case of irradiated samples, the leach rates at the 'saturation' stage were essentially the same: for Ca²⁺, Na⁺ and NO₃⁻ (in g/cm² day) 6.3×10^{-7} , 2.1×10^{-5} , 1.5×10^{-5} , and 8.9×10^{-7} , 2.1×10^{-5} , 1.4×10^{-5} , respectively for the irradiated and non irradiated samples.

5. Conclusions

Standard laboratory leaching tests of cementitious wasteform samples containing simulated NaNO₃-rich radioactive waste have been performed to compare the results with the field test data. High leach rates were found for sodium and nitrate at the initial stages of the laboratory leaching test. Nearly half of the initial nitrate salt content dissolved during the 1-year leach test. The release of sodium nitrate has led to about 10% increase in porosity and to a decrease in mechanical strength to lower values.

Despite rapid dissolution of the salt component of the cement/NaNO₃ compound accompanied by the increase in porosity up to levels exceeding 50%, ¹³⁷Cs leaching rates in the first 6-month period were on average an order of magnitude lower than for Na⁺ and NO₃⁻. On the contrary, they were nearly two orders of magnitude higher than for a cement matrix-forming component Ca²⁺. Note that Cs leaching is not solubility limited and weakly sorbed on cement hydrated phases whereas the behaviour of Ca (which is constitutive of cement phases) is partly controlled by its limited solubility. This might explain the different behaviour of Cs compared to Ca.

In the laboratory test, leach rates of $^{137}\text{Cs}^+$, $^{137}\text{Cs}^+$ and $^{137}\text{Cs}^+$ reached the same ($^{10^{-5}}\text{g/cm}^2$ day) saturation level at the same time – after 7 months of the experiment. We suppose that $^{137}\text{Cs}^-$ diffusion rate, the lowest among the three, may be a factor limiting caesium and sodium nitrates leaching from cement matrix at the later stages.

Ongoing laboratory experiment in different leachant media have shown that groundwater from the repository site is essentially more effective in suppressing ¹³⁷Cs release from the cement compound as compared with deionised water. The possible reason may be the partial healing of capillary pores and cracks. Carbonation is a well known process which could lead to clogging of pores and/or formation of a protective calcite layer resulting in a decrease of the leaching rate [36,37]. Although surface analyses of the leached samples were not carried out in this work they could support one or the other hypotheses and help identifying the leaching determin-

ing processes e.g. carbonation and/or secondary phase formation with silicates.

Considering the temperature and leach solution-related factors leading together to more than tenfold decrease in 137 Cs leach rate in the field test and taking into account the scaling factor S/V = 8.6 for the repository test, the calculated value for 137 Cs leached fraction for the repository test conditions will be two order of magnitude lower than found in the laboratory test and close to the field test result of only 0.01%. Radionuclide contamination of the groundwater in contact with the cementitious wasteform in field conditions (Table 9) is however well below the exemption levels [38]. Moreover because of a diminishing trend in the water contamination due to a gradual decrease of the radionuclide leaching rate (Fig. 3) with time lower levels of contamination can be expected.

Acknowledgements

The authors acknowledge the contribution and help of late Professor Igor A. Sobolev of Moscow SIA "Radon" and late Natalie V. Ojovan. We are grateful for assistance from Irene V. Startceva, Galina N. Tchuikova, Alla V. Timofeeva and Constantine N. Semenov.

References

- F.P. Glasser, Application of inorganic cements to the conditioning and immobilisation of radioactive wastes, in: M.I. Ojovan (Ed.), Handbook of Advanced Radioactive Waste Conditioning Technologies, Woodhead, Oxford, 2011, pp. 67-135.
- [2] Z. Drace, M.I. Ojovan, The behaviours of cementitious materials in long term storage and disposal: an overview of results of the IAEA coordinated research programme, Mater. Res. Soc. Symp. Proc. 1193 (2009) 663–672.
- [3] IAEA, Improved Cement Solidification of Low and Intermediate Level Radioactive Wastes, Technical Report Series-350, IAEA, Vienna, 1993.
- [4] M. Atkins, F.P. Glasser, Application of Portland cement-based materials to radioactive waste immobilization, Waste Manag. 12 (1992) 105–131.
- [5] F.P. Glasser, Characterisation of the barrier performance of cements, Mater. Res. Soc. Symp. Proc. 713 (2002), [J9.1.1-12.
- [6] F. Glasser, Mineralogical aspects of cement in radioactive waste disposal, Mineral. Mag. 65 (2001) 621–633.
- [7] F.P. Glasser, Fundamental aspects of cement solidification and stabilisation, J. Hazard. Mater. 52 (1997) 151–170.
- [8] J.H. Sharp, J. Hill, N.B. Milestone, E.W. Miller. Cementitious systems for encapsulation of intermediate level waste. Proc. ICEM 03, Oxford, England, 4554.pdf (2003).
- [9] C. Cau Dit Caumes, et al., Cementation of a low level radioactive waste of complex chemistry. Investigation of the combined action of borate, chloride, sulfate and phosphate on cement hydration using response surface methodology, Cement Concrete Res. 33 (2003) 305–316.
- [10] M.I. Ojovan, W.E. Lee, An Introduction to Nuclear Waste Immobilisation, Elsevier, Amsterdam, 2005, p. 315.
- [11] C. Andrade, et al., Some principles of service life calculation of reinforcements and in situ corrosion monitoring by sensors in the radioactive waste containers of el Cabril disposal (Spain). I. Nucl. Mater. 358 (2006) 82–95.
- [12] P. Zuloaga et al., Leaching of reinforced concrete vaults subjected to variable water content due to capillary suction created by seasonal temperature changes, RILEM Workshop on Long-Term Performance of Cementitious Barriers and Reinforced Concrete in Nuclear Power Plants NUCPERF 2009 March 30–April 2, 2009, Cadarache, France.
- [13] IAEA, Long Term Behaviour of low and Intermediate Level Waste Packages Under Repository Conditions, TECDOC-1397, IAEA, Vienna, 2004.

- [14] R.O. Abdel Rahman, A.A. Zaki, Assessment of the leaching characteristics of incineration ashes in cement matrix, Chem. Eng. J. 155 (2009) 698–708
- [15] R.O. Abdel Rahman, A.A. Zaki, A.M. El-Kamash, Modeling the long-term leaching behavior of ¹³⁷Cs, ⁶⁰Co, and ^{152,154}Eu radionuclides from cement-clay matrices, J. Hazard. Mater. 145 (2007) 372–380.
- [16] I. Plecas, R. Pavlovic, S. Pavlovic, Leaching behavior of ⁶⁰Co and ¹³⁷Cs from spent ion exchange resins in cement–bentonite clay matrix, J. Nucl. Mater. 327 (2004) 171–174.
- [17] A.E. Osmanlioglu, Immobilization of radioactive waste by cementation with purified kaolin clay, Waste Manag. 22 (2002) 481–483.
- [18] M.I. Ojovan, N.V. Ojovan, I.V. Startceva, A.S. Barinov. Some trends in radioactive waste form behaviour revealed in long term field tests. Proc. WM'02, Tucson, Arizona, 385.pdf, 6 p, 2002.
- [19] I.A. Sobolev, S.A. Dmitriev, A.S. Barinov, G.A. Varlakova, Z.I. Golubeva, I.V. Startceva, M.I. Ojovan, 39-years performance of cemented radioactive waste in a mound type repository, Mater. Res. Soc. Symp. Proc. 932 (2006) 721-726.
- [20] G.A. Varlackova, Z.I. Golubeva, A.S. Barinov, S.V. Roschagina, S.A. Dmitriev, I.A. Sobolev, M.I. Ozhovan, Evaluation of the of cemented radioactive waste with prolonged tests in mound type repository, At. Energy 107 (2009) 32–38.
- [21] M.I. Ojovan, N.V. Ojovan, I.V. Startceva, G.N. Tchuikova, Z.I. Golubeva, A.S. Barinov, Waste glass behaviour in a loamy soil of a wet repository site, J. Nucl. Mater. 298 (2001) 174–179.
- [22] R.T. Pabalan et al., Review of literature and assessment of factors relevant to performance of grouted systems for radioactiove waste disposal, Contract NRC NRC-02-07-006, CNWRA 2009-001.
- [23] S. Bejaoui, et al., Modelling of radionuclides release from a concrete container, Transp. Porous Med. 69 (2007) 89–107.
- [24] E. Stora, et al., Modelling and simulations of the chemo-mechanical behaviour of leached cement-based materials: interactions between damage and leaching, Cement Concrete Res. 40 (2010) 1226–1236.
- [25] J.M. Torrenti, et al., Coupling between leaching and creep of concrete, Cement Concrete Res. 38 (2008) 816–821.
- [26] A.S. Barinov, M.I. Ojovan, I.A. Sobolev, N.V. Ojovan, Potential hazard of solidified radioactive wastes, Sov. Radiochem. 32 (1990) 417–421.
- [27] M.I. Ojovan, W.E. Lee, A.S. Barinov, I.V. Startceva, D.H. Bacon, B.P. McGrail, J.D. Vienna, Corrosion of low level vitrified radioactive waste in a loamy soil, Glass Technol. 47 (2006) 48–55.
- [28] C.M. Jantzen, D.I. Kaplan, N.E. Bibler, D.K. Peeler, M.J. Plodinec:, Performance of a buried radioactive high level waste (HLW) glass after 24 years, J. Nucl. Mater. 378 (2008) 244–256.
- [29] GOST 29114-91, Radioactive wastes: method for measuring chemical stability of solidified radioactive wastes by prolonged leaching, Izd. Standartov, Moscow (1002)
- [30] ISO 6961.1982, Long-term leach testing of solidified radioactive waste forms. Geneva (1982).
- [31] B.E. Burakov, I.M. Ojovan, W.E. Lee, Crystalline Materials for Actinide Immobilisation, Imperial College Press, London, 2010, p. 198, (Chapter 5.6).
- [32] M.I. Ojovan, W.E. Lee, Alkali ion exchange in γ-irradiated glasses, J. Nucl. Mater. 335 (2004) 425–432.
- [33] GOST R 51883-2002, Cemented radioactive wastes: general technical requirements, IPK Izd. Standartov, Moscow (2002).
- [34] A.D. Perić, I.B. Plećaš, R.S. Pavlović, S.D. Pavlović, Mortar-radwaste mixture form characterization due to ¹³⁷Cs leach-rate using accelerated ageing processes, Mater. Res. Soc. Symp. Proc. 333 (1994) 377–382.
- [35] U.N. Yepimakhov, M.S. Oleinik, Ecological danger of cementing products of mineralized liquid radioactive waste concentrates, Ecol. Chem. 9 (2000) 116–120.
- [36] J.M. Chi, et al., Effects of carbonation on mechanical properties and durability of concrete using accelerated testing method, J. Mar. Sci. Technol. 10 (1) (2009) 14–20.
- [37] S. Kamali, et al., Material and environmental parameters effects on the leaching of cement pastes: experiments and modeling, Cement Concrete Res. 38 (2008) 575–585
- [38] IAEA. International Basic Safety Standards for Protection against Ionizing Radiation and for the Safety of Radiation Sources. IAEA, Vienna, Safety Series No. 115, (1996).